




HOW TO WINTERIZE YOUR FILL LINE HOSE







Locate pool fill
line connection to
hose bibb at
house.



STEP 2

Disconnect white flex plumbing from "Y" valve at the hose bibb.




STEP 3

Cover hose bibb with insulation product.

*Please note that this step by step tutorial covers the majority of our equipment, but not all. Please adapt and if you still have issues submit an online winterizing service request.

Locate pool fill line connection to hose bib at house.






Using a pliers disconnect white flex plumbing from "Y" valve at the hose bibb.


Tools needed: Pliers







Cover hose bib with insulation product.





MILLERPOOLS.COM

